

http://www.txsemi.com

TX6202 Series 150mA Low Power LDO

Features

- Low voltage drop: 0.26V@100mA
- High input voltage: 15V
- Low temperature coefficient
- Large Output Current: >0.5A

• Output voltage accuracy: tolerance ±2%

Low Quiescent Current: 2.0uA

- Built-in current limiter
- SOT89 and SOT23-3 package

Applications

- Battery-powered equipment
- Hand-Hold Equipment
- GRS Receivers
- Wireless LAN

General Description

The TX6202 series is a group of positive voltage output, three-pin regulators, that provide a high current even when the input/output voltage differential is small. Low power consumption and high accuracy is achieved through CMOS and laser trimming technologies.

Selection Table

The TX6202 consists of a high-precision voltage reference, an error amplification circuit, and a current limited output driver. Transient response to load variations have improved in comparison to the existing series. SOT89 and SOT23-3 packages are available.

Part No.	Output Voltage	Package	Marking
TX6202P252M	2.5V		24TX
TX6202P282M	2.8V		24XX
TX6202P302M	3.0V		24ZX
TX6202P332M	3.3V	SOT89	252X
TX6202P362M	3.6V	SOT23-3	255X
TX6202P402M	4.0V		259X
TX6202P452M	4.5V		25EX
TX6202P502M	5.0V		25MX



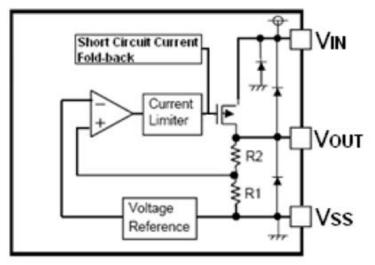
http://www.txsemi.com

Order Information

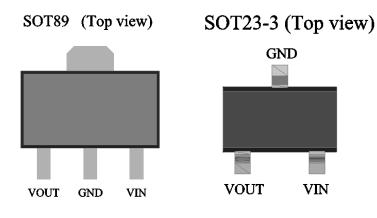
TX6202P1234

Designator	Symbol	Description	
12	Integer	Output Voltage(1.5~5.0V)	
3	2	accuracy	
	Р	Package:SOT89	
(4)	М	Package:SOT23-3	

Block Diagram



Pin Assignment





http://www.txsemi.com

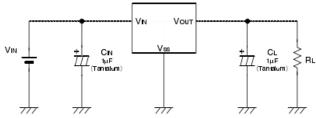
Absolute Maximum Ratings

Supply Voltage	0.3V to 15V
Operating Temperature	40° ℃ to 85° ℃

Storage Temperature-40 $^\circ\!\mathrm{C}$ to 125 $^\circ\!\mathrm{C}$

Note: These are stress ratings only. Stresses exceeding the range specified under "Absolute Maximum Ratings" may cause substantial damage to the device. Functional operation of this device at other conditions beyond those listed in the specification is not implied and prolonged exposure to extreme conditions may affect device reliability.

Typical Application



Note1:Input capacitor C_{IN}=1uF.

Note2:Ouput capacitor C_{OUT}=1uF/6.8uF(1uF Tantalum capacitor or 6.8uF ceramic capacitor is recommended).



http://www.txsemi.com

Electrical Characteristics

TX6202 for any output voltage					(Ta=25°C)		
Parameter	Symbol	Conditions	Min.	Тур.	Max.	Unit	
Output Voltage	Vout	Vin=Vout+1V 1.0mA≤lout≤30mA	Vout×0.98		Vout×1.02	V	
Output Current*1	lout	Vin-Vout=1V		150		mA	
Low dropout*2	Vdrop	Refer to the next table					
Line Regulation	$\frac{\Delta V_{_{OUT}}}{\Delta V_{_{IN}} \times V_{_{OUT}}}$	1.6V≤Vin≤8V Iout=100mA		0.05	0.2	%/V	
Load Regulation	riangleVout	Vin= Vout+1V 1.0mA≤lout≤100mA		12	30	mV	
Output voltage Temperature Coefficiency	$rac{\Delta V_{OUT}}{\Delta Ta}$	lout=30mA 0°C≤Ta≤70°C		±100		Ppm/°C	
Supply Current	lss1			2		uA	
Input Voltage	Vin				15	V	

TX6202 for any output volta

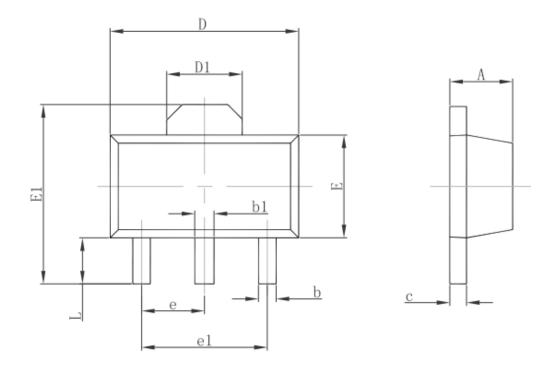
Electrical Characteristics by Output Voltage:

	Dropout Voltage Vdif (V)			
Output Voltage Vout(V)	Conditions	Тур.	Max.	
Vout ≤ 2.0V	lout=60 mA	0.1	0.12	
2.0 < Vout ≤ 3.0	lout=80 mA	0.12	0.14	
3.0 < Vout ≤ 4.0	Laut. 100 m 1	0.16	0.18	
4.0 < Vout ≤ 5.0	lout=100 mA	0.17	0.18	



http://www.txsemi.com

Package Information 3-pin SOT89 Outline Dimensions

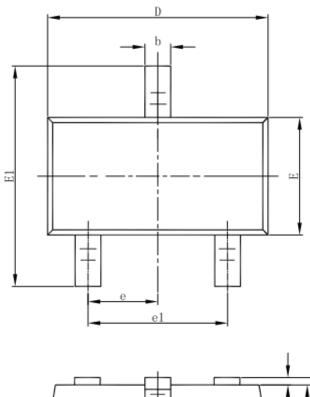


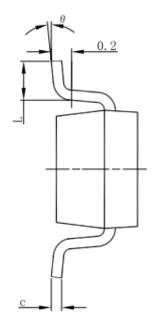
Symbol	Dimensions In Millimeters		Dimensions In Inches		
Symbol	Min.	Max.	Min.	Max.	
Α	1.400	1.600	0.055	0.063	
b	0.320	0.520	0.013	0.020	
b1	0.400	0.580	0.016	0.023	
С	0.350	0.440	0.014	0.017	
D	4.400	4.600	0.173	0.181	
D1	1.550	1.550 REF.		0.061 REF.	
E	2.300	2.600	0.091	0.102	
E1	3.940	4.250	0.155	0.167	
е	1.500 TYP.		0.060 TYP.		
e1	3.000 TYP.		0.118 TYP.		
L	0.900	1.200	0.035	0.047	

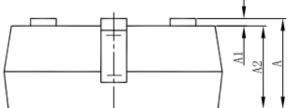


http://www.txsemi.com

3-pin SOT23-3 Outline Dimensions







Symbol	Dimensions In Millimeters		Dimensions In Inches		
Symbol	Min	Max	Min	Max	
Α	1.050	1.250	0.041	0.049	
A1	0.000	0.100	0.000	0.004	
A2	1.050	1.150	0.041	0.045	
b	0.300	0.500	0.012	0.020	
С	0.100	0.200	0.004	0.008	
D	2.820	3.020	0.111	0.119	
E	1.500	1.700	0.059	0.067	
E1	2.650	2.950	0.104	0.116	
е	0.950	(BSC)	0.037(BSC)		
e1	1.800	2.000	0.071	0.079	
L	0.300	0.600	0.012	0.024	
θ	0°	8°	0°	8°	



http://www.txsemi.com

© Shanghai TX Semiconductor Sci.-Tech. Co., Ltd.

TX cannot assume responsibility for use of any circuitry other than circuitry entirely embodied in a TX product. No circuit patent license, copyrights or other intellectual property rights are implied. TX reserves the right to make changes to their products or specifications without notice. Customers are advised to obtain the latest version of relevant information to verify, before placing orders, that information being relied on is current and complete.